

WEEKLY ROUND-UP

Week of 23 Oct 2024

- 1. USDX Eyes Resistance
- 2. EUR/USD Near Support
- 3. USD/JPY Approaching Key Levels
- 4. Oil Testing Resistance
- 5. Silver Holding Gains





WHAT'S HAPPENING THIS WEEK?

Week of 23 Oct 2024

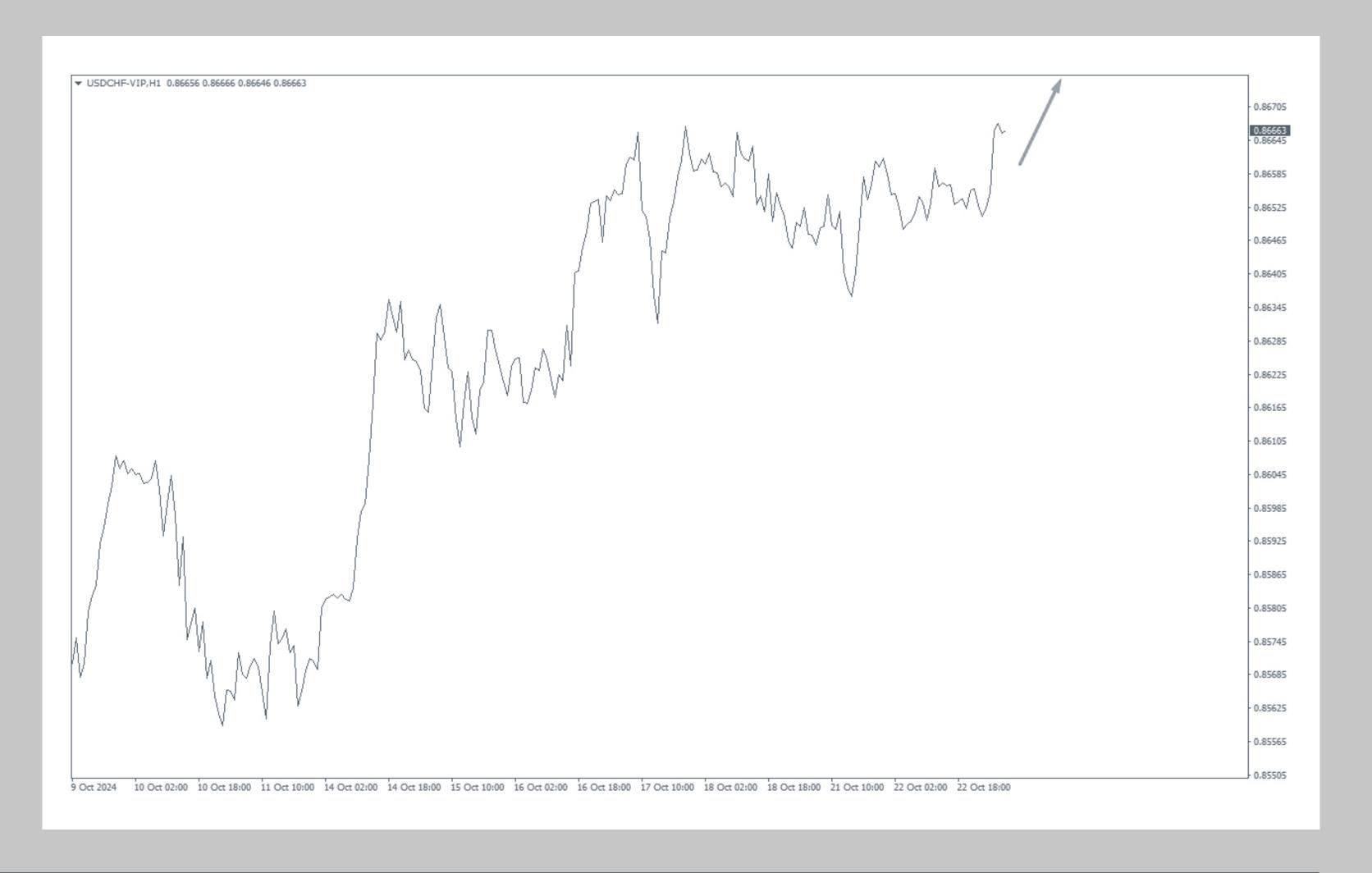
Date	Time	Currency	Events
22 Oct	13:25 GMT+0	GBP	BOE Gov Bailey Speaks
23 Oct	13:45 GMT+0	CAD	BOC Rate Statement
24 Oct	7:30 GMT+0	EUR	German Flash Manufacturing PMI German Flash Services PMI
24 Oct	8:30 GMT+0	GBP	Flash Manufacturing PMI Flash Services PMI
24 Oct	13:45 GMT+0	USD	Flash Manufacturing PMI Flash Services PMI
24 Oct	23:30 GMT+0	JPY	Tokyo Core CPI y/y
25 Oct	12:30 GMT+0	CAD	Retail Sales m/m"



FRANKLY SPEAKING, IT'S HEATING UP

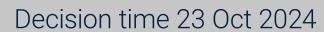
The USDCHF encountered resistance around **0.8660**, but sellers remain cautious. Expect a possible test of bearish price action at **0.8710**.

USDCHF, H4





*Trading forex carries significant risk; past performance is not indicative of future results.







GBPUSD, H4

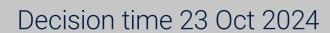
CRUDE MOVES

Oil bounced from the **68.80** level and continues upward. Check for price action around **73.60** for possible resistance ahead.





*Trading forex carries significant risk; past performance is not indicative of future results.





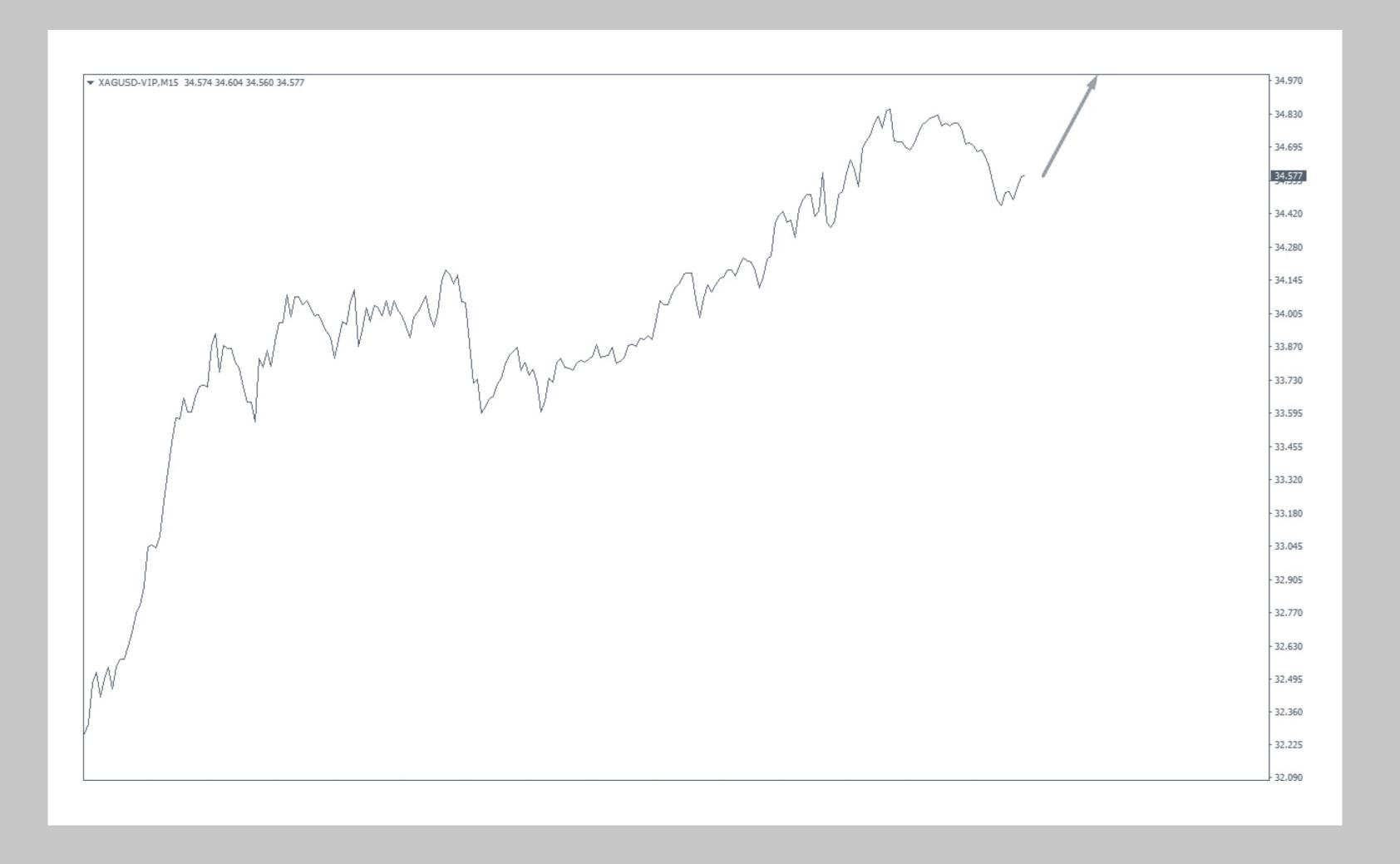




THE SILVER LINING

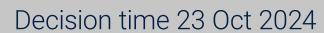
Silver dipped briefly from **34.17** but is now trading higher. Keep an eye on price action around **35.30** as the next resistance level looms.

XAGUSD, H4





*Trading forex carries significant risk; past performance is not indicative of future results.



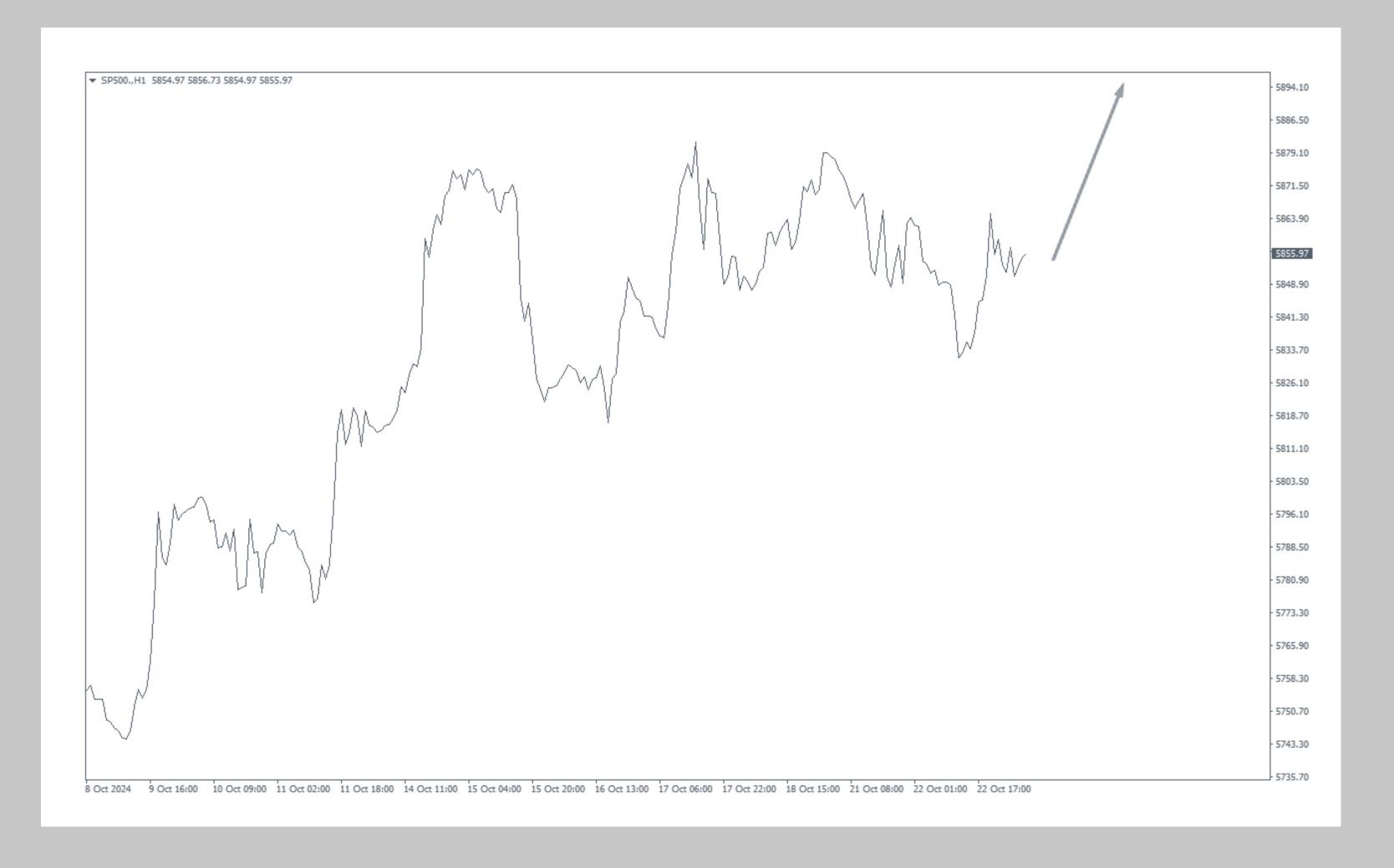




ON THE RISE, AGAINST ALL ODDS

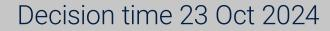
After a drop from **5900**, the **SP500** is showing consolidation patterns. Watch for a potential rise towards **6050** as price action stabilises.

SP500, H4





*Trading forex carries significant risk; past performance is not indicative of future results.



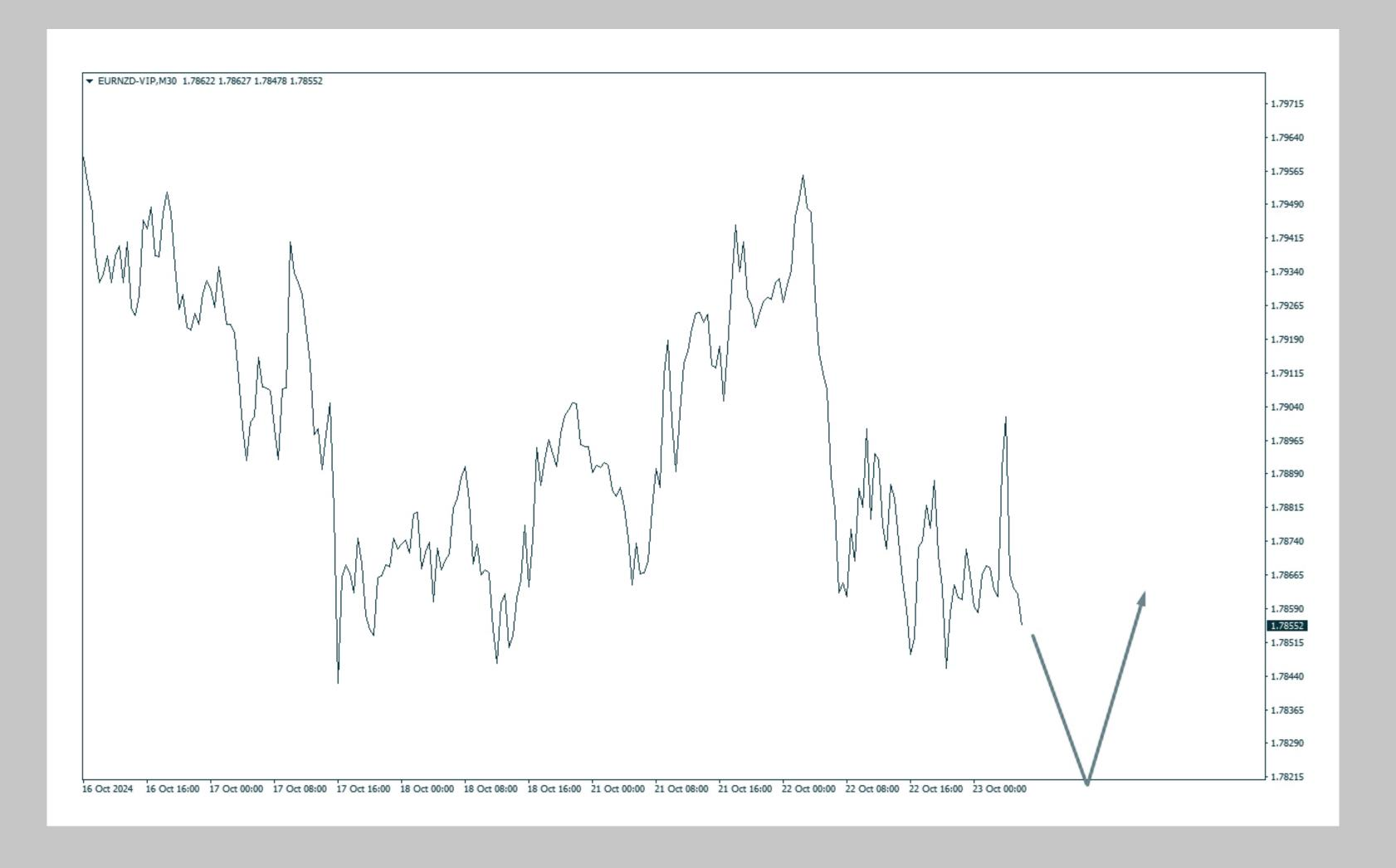




EURO ON THE EDGE


EURNZD is approaching key support as sellers dominate. A reversal may be on the cards at **1.7735**, where bullish price action could come into play.

EURNZD, H4





*Trading forex carries significant risk; past performance is not indicative of future results.





How to use the report



- Unless stated the specific area of trade, use the zone to find trades
- Zone here means when a certain asset prices comes to within the zone of trading, we would monitor the entry patterns. We will not enter if prices are not within our zones
 - Forex ±20 points (example 1.0050 trade will trigger when price is from 1.0030 to 1.0070. Example 127.65 trade will trigger when price is from 127.45 to 127.85.
 - Gold, SP500 (anything in the thousands) ±20 dollars (example 1720 trade will trigger when price is from 1700 to 1740
 - Bitcoin, Nasdaq (anything in the ten thousand) ±200 points

*Trading forex carries significant risk; past performance is not indicative of future results.

- Natural Gas, Silver, Oil (anything in the double and single digits) ±0.10 points
- We will notify the zones on certain special relationship like the Cryptocurrencies

*Industry views and information provided do not represent VT Markets' position and do not constitute any investment advice.

Decision time 23 Oct 2024

Download VT Markets App



Follow us









