

WEEKLY ROUND-UP

Week of 11 Dec 2024

- **1.** USDX flirts with **106.10** as bullish momentum battles consolidation.
- **2.** EURUSD drifts lower while the bears sniff opportunity.
- **3.** Gold hovers near **\$2675**, with sparks of ambition toward **\$2750**.
- **4.** Silver reacts to key price zones, with traders watching consolidation patterns.





Date 10 Dec WHAT'S 11 Dec HAPPENING 12 Dec THIS WEEK? Week of 11 Dec 2024 13 Dec

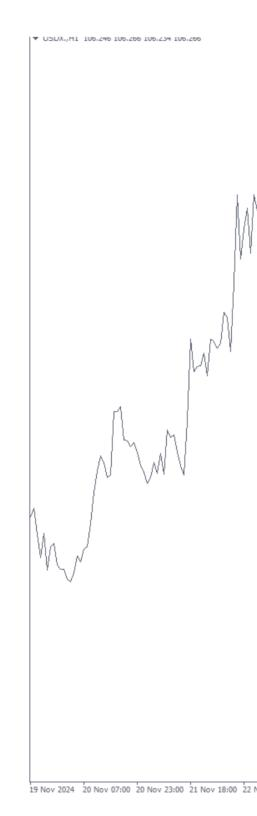
Time	Currency	Events
3:30 GMT+0	AUD	Cash Rate
13:30 GMT+0	USD	CPI y/y
14:45 GMT+0	CAD	Overnight Rate
0:30 GMT+0	AUD	Unemployment Rate
8:30 GMT+0	CHF	SNB Policy Rate
13:15 GMT+0	EUR	Main Refinancing Rate
13:30 GMT+0	USD	PPI m/m
7:00 GMT+0	GBP	GDP m/m



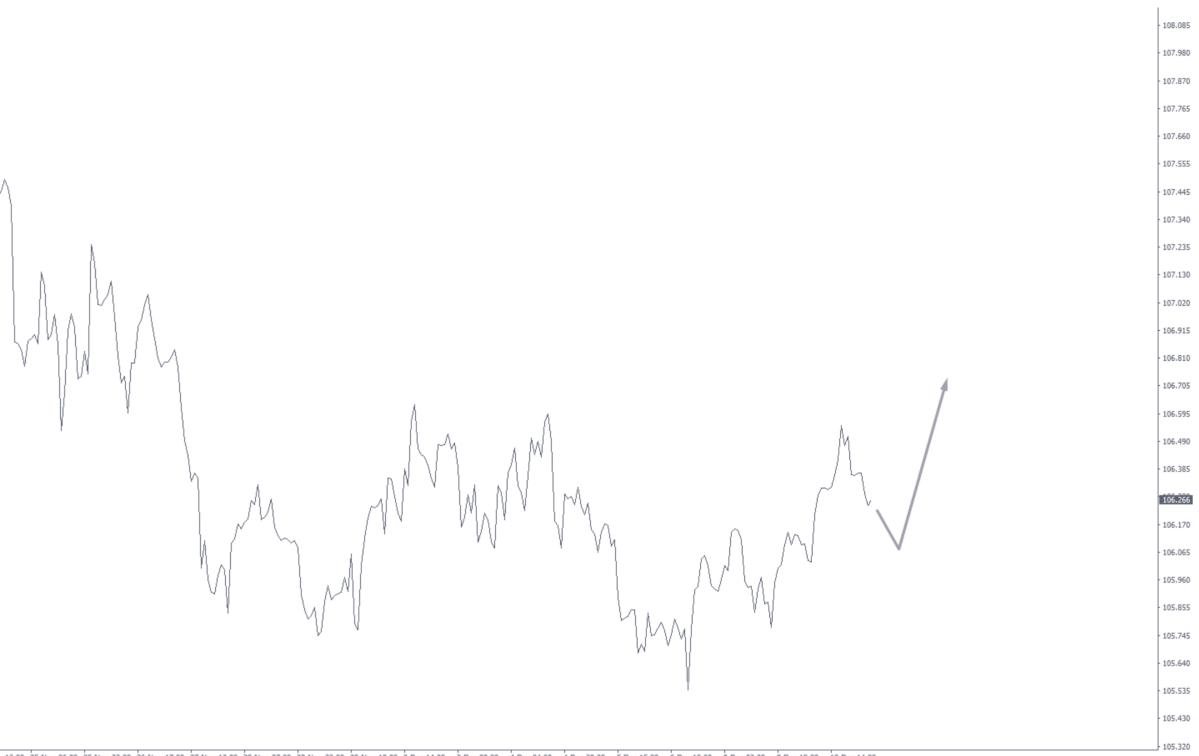
USDX

GO **BULLS!**

USDX consolidates near **105.60**, as traders eye **106.10** for potential bullish extensions.



*Industry views and information provided do not represent VT Markets' position and do not constitute any investment advice. *Trading CFDs carries a high level of risk and may not be suitable for all investors.



19 Nov 2024 20 Nov 07:00 20 Nov 23:00 21 Nov 18:00 22 Nov 13:00 25 Nov 06:00 25 Nov 22:00 26 Nov 17:00 27 Nov 12:00 28 Nov 07:00 28 Nov 23:00 29 Nov 18:00 2 Dec 14:00 3 Dec 04:00 4 Dec 04:00 4 Dec 20:00 5 Dec 15:00 6 Dec 10:00 9 Dec 03:00 9 Dec 19:00 10 Dec 14:00

Decision time 11 Dec 2024

Download VT Markets App







EURUSD

SUDING SOUTH

EUR/USD edges lower to test **1.0655**, with bearish sentiment guiding the market's pulse.



*Industry views and information provided do not represent VT Markets' position and do not constitute any investment advice. *Trading CFDs carries a high level of risk and may not be suitable for all investors.

	1
	- 1.06345
	- 1.06225
	- 1.06110
	- 1.05990
	- 1.05870
MM M	- 1.05750
	- 1.05630
$ \mathcal{M} \mathcal{M} $	- 1.05510
	- 1.05395
	1.05336 - 1.05275
	· 1.05155
	- 1.05035
	- 1.04915
	- 1.04795
	- 1.04680
	- 1.04560
	- 1.04440
	- 1.04320
	- 1.04205
	- 1.04085
	- 1.03965
	- 1.03845
	- 1.03725
	- 1.03605
	- 1.03490
	- 1.03370
Nov 01:00 26 Nov 17:00 27 Nov 09:00 28 Nov 01:00 28 Nov 17:00 29 Nov 09:00 2 Dec 01:00 2 Dec 17:00 3 Dec 09:00 4 Dec 01:00 5 Dec 09:00 6 Dec 01:00 6 Dec 01:00 9 Dec 09:00 10 Dec 01:00 10 Dec 17:00	- 1.03250
40X 01300 120 M0X 11300 12 M0X 01300 12 M0X 01300 12 M0X 01300 12 M0X 01300 12 M6C 01300 14 M6C	

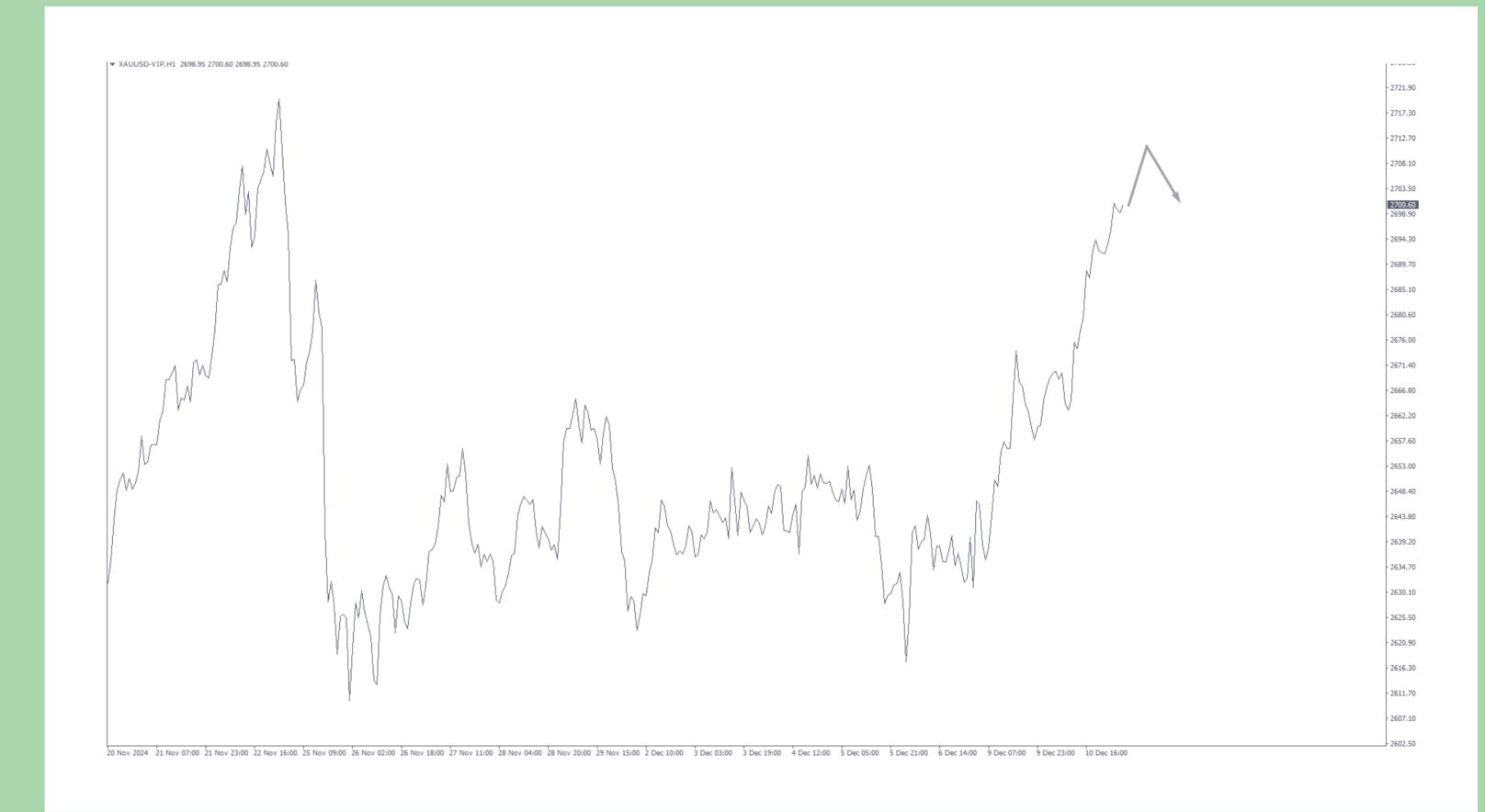
Decision time 11 Dec 2024

Download VT Markets App





XAUUSD



SHIMMERING STILL

Gold steadies around **\$2675**, testing its footing as traders watch for moves to **\$2750** or **\$2625**.

*Industry views and information provided do not represent VT Markets' position and do not constitute any investment advice. *Trading CFDs carries a high level of risk and may not be suitable for all investors.

Decision time 11 Dec 2024





XAGUSD

▼ XAGUSD-VIP,H4 31.954 31.975 31.914 31.920

CAUGHT **IN FLUX**

Silver dances near consolidation zones, teasing traders with the promise of a decisive breakout.



24 Sep 2024 27 Sep 05:00 1 Oct 21:00 4 Oct 13:00 9 Oct 05:00 11 Oct 21:00 16 Oct 13:00 21 Oct 05:00 23 Oct 21:00 28 Oct 13:00 31 Oct 05:00 4 Nov 21:00 7 Nov 13:00 12 Nov 05:00 14 Nov 21:00 19 Nov 13:00 22 Nov 05:00 26 Nov 21:00 29 Nov 13:00 4 Dec 05:00 6 Dec 21:00

*Industry views and information provided do not represent VT Markets' position and do not constitute any investment advice. *Trading CFDs carries a high level of risk and may not be suitable for all investors.

Decision time 11 Dec 2024



How to use the report

- Unless stated the specific area of trade, use the zone to find trades
- Zone here means when a certain asset prices comes to within the zone of trading, we would monitor the entry patterns. We will not enter if prices are not within our zones
 - Forex ±20 points (example 1.0050 trade will trigger when price is from 1.0030 to 1.0070. Example 127.65 trade will trigger when price is from 127.45 to 127.85.
 - Gold, SP500 (anything in the thousands) ±20 dollars (example 1720 trade will trigger when price is from 1700 to 1740
 - Bitcoin, Nasdaq (anything in the ten thousand) ±200 points
 - Natural Gas, Silver, Oil (anything in the double and single digits) ±0.10 points
 - We will notify the zones on certain special relationship like the Cryptocurrencies

*Industry views and information provided do not represent VT Markets' position and do not constitute any investment advice. *Trading CFDs carries a high level of risk and may not be suitable for all investors.

Follow us







